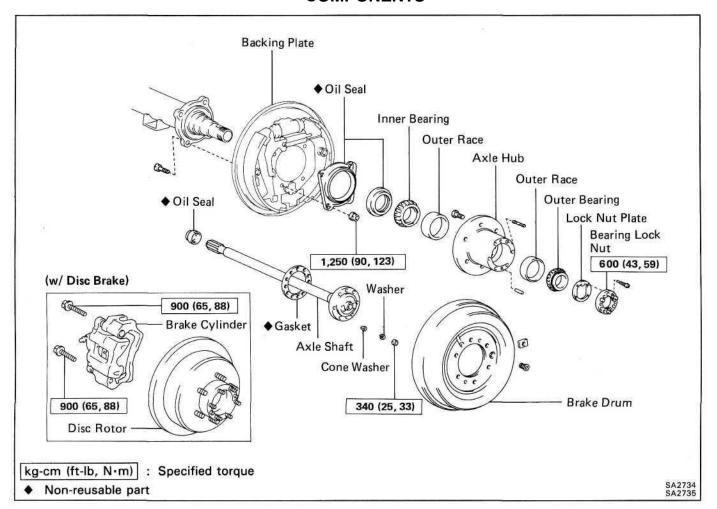
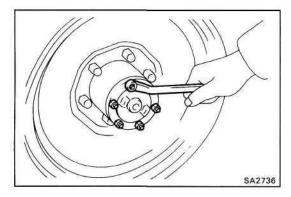
## REAR AXLE SHAFT AND AXLE HUB (Full-Floating Type)

## **COMPONENTS**

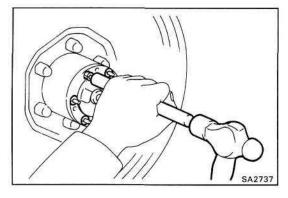




## REMOVAL OF REAR AXLE SHAFT

1. REMOVE AXLE SHAFT SET NUT

Remove the six set nuts and washers.



## 2. REMOVE CONE WASHER

Using a hammer and brass bar, drive on the bolt and remove the six cone washers.